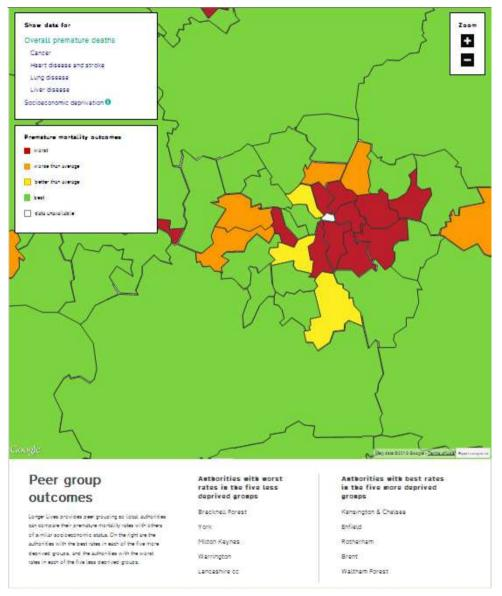
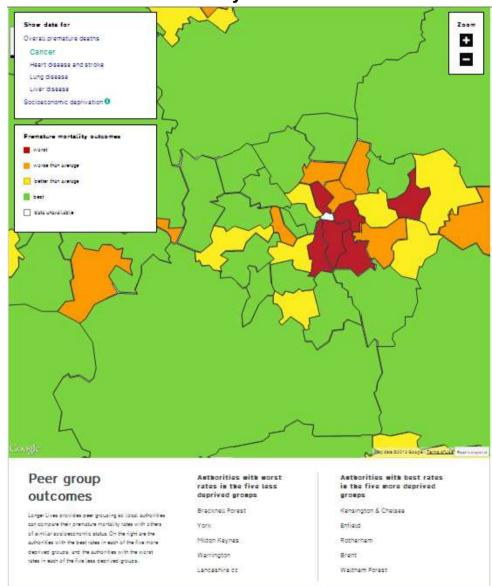
APPENDIX 4

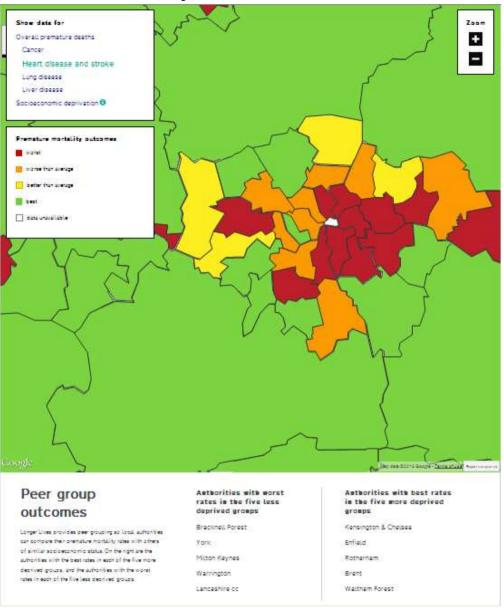
Overall Premature Deaths



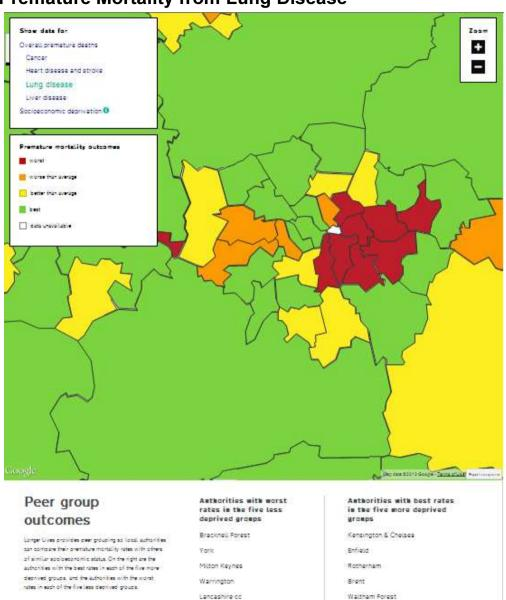
Premature Cancer Mortality



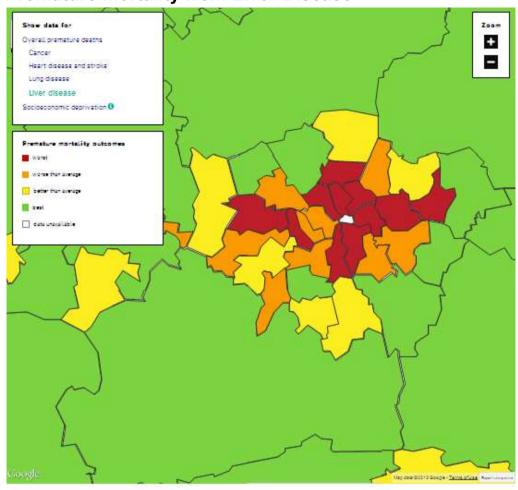
Premature Mortality from Heart Disease and Stroke



Premature Mortality from Lung Disease



Premature Mortality from Liver Disease



Peer group outcomes

Longer Lives provides peer grouping as local authorities can compare their pressure mortality rates with others of aimital aboutschorms status. On the right are the authorities with the loved rates in each of the five more deprived groups, and the submarkles with the worst rates in each of the five less deprived groups.

Authorities with worst rates in the five less deprived groups

Brackneiz Forest York

Milton Keynes Warrington

Lancashire oc

Anthorities with best rates in the five more deprived groups

Kensington & Chelsea

Enfield Rotherham

Brent

Waltham Forest